

# SALAA PRAYER

#### **Guide for New Muslims**

Muharram 1441 / September 2019


All Rights Reserved

Authored & Published by





Islamic Information Center Sultan Qaboos Grand Mosque, Muscat Sultanate of Oman Telefax. (968) 2450 5170 www.iicoman.om



## CONTENTS

	Preface	1
Chapter 1.	Introduction	2
Chapter 2.	Tahara (Purification)	4
I	Physical Impurities	
I	Ritual Impurities	
Chapter 3.	Wudhuu (Ablution)	8
I	Wudhuu	
I	Tayammum	
I	Actions that Invalidate Wudhuu	
Chapter 4.	Salaa (Prayer)	16
I	The Types of Salaa	
I	The Timings of Salaa	
I	How to Perform Salaa	
I	Actions that invalidate Salaa	
Chapter 5.	Congregational Salaa	21
Chapter 6.	Issues Pertaining to Women	25
Chapter 7.	Variations on Salaa Between	
	Schools of Interpretation of Islamic Law	27
Chapter 8.	Miscellaneous Issues and Etiquettes	29
Chapter 9.	Step-by-Step Guide to Salaa	35
Chapter 10.	Glossary	46

*Salaa* (Prayer) occupies a very significant position in Islamic worship. Prophet Muhammad, peace be upon him, has said; "Everything has a pillar and the pillar of religion is *Salaa*".<sup>1</sup> He has also said; "The first thing we will be held accountable on the Day of Judgement is our *Salaa*".<sup>2</sup>

Our daily prayers are a means of maintaining our God consciousness in our daily lives. It is this consciousness of God which protects us against all evils, as we read in the Glorious Qur'an:

وَأَقِمِ ٱلصَّلَوْةَ إِنَّ ٱلصَّلَوْةَ تَنْهَىٰ عَنِ ٱلْفَحْشَآءِ وَٱلْمُنكَرِ

#### Establish regular Salaa, indeed, Salaa restrains from immorality and wrongdoing (Qur'an 29:45)

It is also God consciousness which constantly reminds us of our duty to God and our duty to mankind at large. Thus, the importance of *Salaa* in Islam cannot be overemphasized. *Salaa* is therefore, one of the first things a new Muslim needs to learn. This book is designed to give a new Muslim essential elements of *Salaa* which he or she requires so as to immediately start performing this essential pillar of Islam. Thereafter, the new Muslim is encouraged, (and indeed required), to seek further knowledge in the other aspects of prayer as well as other forms of worship in Islam.

This book covers the pre-requisites to prayer, the daily five obligatory prayers, the Friday prayer and the daily optional prayers (which are called in Arabic *Sunnah*, singular, and *Sunan*, plural). It does not cover the other types of prayers, such as the Ramadhan Tarawih prayers, Funeral prayer, Eid prayers, and so on. Details of these prayers are available in other books on prayers.



<sup>&</sup>lt;sup>1</sup> This Prophetic saying is recorded by ar-Rabi'i

<sup>&</sup>lt;sup>2</sup> This Prophetic saying is recorded by at-Tirmidhi

## **Chapter 1 - Introduction**

 Salaa (Prayer) is the second pillar of Islam and has been commanded by Allah (swt)<sup>3</sup> in several verses in the Qur'an. For example, Allah (swt) says in the Qur'an;

### فَأَقِيمُواْ ٱلصَّلَوٰةَ إِنَّ ٱلصَّلَوْةَ كَانَتْ عَلَى ٱلْمُؤْمِنِينَ كِتَلْبًا مَّوْقُوتًا

Perform Salaa, Verily, the Salaa has been decreed upon the believers at specified times. (Qur'an 4:103)

Prophet Muhammad (pbuh)<sup>4</sup> has said;

#### What distinguishes a believer from a non-believer is Salaa; whoever abandons it has disbelieved.

(Recorded by Ar-Rabi'i, At-Tirmidhy, Ahmed, Muslim, Ibn Majah and others)

- 2. Salaa is obligatory upon every sane adult Muslim, men and women. The Prophet (pbuh) has said that there is no accountability on a child until the child matures, and on an insane person until the person becomes sane.<sup>5</sup>
- 3. A Muslim is required to perform obligatory prayers (*Salaa*) five times a day at prescribed times, (see Chapter 4 for the prayer timings).
- 4. To perform prayers, you must first be in a state of ritual cleanliness by performing purification, (this state of purity is called *Tahara*, see Chapter 2).
- 5. Once you are in a state of *Tahara*, you must perform Ablution in order to perform prayers, (*Wudhuu*, see Chapter 3).

<sup>&</sup>lt;sup>5</sup> This Prophetic saying is recorded by Ahmed, Abu Dawud, Ibn Majah and others.



<sup>&</sup>lt;sup>3</sup> When we mention the name of Allah we say 'Subhanahu wa Ta'ala' (swt), which means 'Glorified and Exalted is He'.

<sup>&</sup>lt;sup>4</sup> When the name of the Prophet is mentioned we say 'Peace be upon him' (pbuh).

- 6. In Islam all actions are rewarded according to their intentions (*Niyyah*). Thus, before performing the above acts of *Tahara*, *Wudhuu* and *Salaa*, one needs to make an intention in the heart the desire and determination to perform all the acts of the prayer in obedience to Allah (swt).
- 7. Salaa is performed only in the Arabic language, because it involves recitation of the Qur'an which is in Arabic, and the performance of Salaa and its contents have been Divinely inspired to the Prophet (pbuh) in Arabic. Recitations and expressions of the contents of Salaa in any other language will not only change the apparent meanings of the recitations and expressions, but also their spiritual intent and significance.

وَجَنِهِدُواْ فِي ٱللَّهِ حَقَّ جَمَادِهِ مَ وَ ٱجْتَبَنكُمْ وَمَا جَعَلَ عَلَيْكُمْ فِي ٱلَّذِينِ مِنْ حَرَخٌ مِّلَّةَ أَبِيكُمْ إِبَرَ أَهِيمٍ هُوَ سَمَّنكُمُ ٱلْمُسْلِمِينَ مِن قَبْلُ وَفِي هَندَا لِيَكُونَ الرَّسُوُلُ شَهِيدًا عَلَيْكُمْ وَتَكُونُواْ شُهِبَاءَ عَلَى التَاسِّ فَأَقِيمُواْ الصَّلَوٰةَ وَعَاتُواْ الرَّكُوٰةَ وَاعْتَصِمُواْ بِاللَّهِ هُوَ مَوْلَنكُمٌ فَنِعْمَ ٱلْمَوْلَى وَنِعْمَ التَصِيرُ

And strive in Allah's cause as you ought to strive, (with sincerity and under discipline): He has chosen you and has imposed no difficulties on you in religion; it is the cult of your father Abraham. It is He (Allah) Who has named you Muslims, both before and in this (Revelation); that the Messenger may be a witness for you, and you be witnesses for mankind! So establish regular Salaa give regular Charity, and hold fast to Allah! He is your Protector, the Best to protect and the Best to help! (Qur'an 22:78)

# Chapter 2 - Tahara (Purification)

XEYKEYKEYKEYKEYKEYKE

Before performing *Salaa*, a Muslim is required to purify himself or herself from physical impurities as well as ritual impurities, (*Najasa* and *Hadath al-Akbar* respectively in Arabic).

Allah (swt) says:

إِنَّ ٱللَّهَ يُحِبُّ ٱلتَّوَّآبِينَ وَيُحِبُّ ٱلْمُتَطَهِّرِينَ

Allah loves those who turn to Him constantly and He loves those who keep themselves pure and clean. (Qur'an 2:222)

Prophet Muhammad (pbuh) has said:

The key to Salaa is the purification.

(Recorded by at-Tirmidhy, Abu Dawud, Ibn Majah)

#### 1. Physical Impurities (Najasa)

The following substances must be cleaned from the body, clothes and the place where one prays before performing the *Salaa*:

- a. Urine; whether from human or animal.
- b. Stool; from humans and animals, except from animals and birds that are permitted in Islam to be eaten by humans.
- c. Blood; all types of blood, except blood which comes out while preparing fish or meat.
- d. Vomit.
- e. Food or liquid that flows back from the stomach to the mouth.
- f. Semen: liquid that comes out from the private parts during sexual intercourse or wet dream.
- g. Light clear liquid that comes out from the private parts during sexual foreplay (*Madhee* in Arabic).



h. Light white liquid that comes out after urine, (*Wadee* in Arabic)

#### **Cleaning of Physical Impurities (***Najasa***):**

Physical Impurities, be it on the body or clothes or anywhere, can be cleaned by washing thoroughly with water. In case of impurities from a dog, (urine, saliva or feces), the impurity must be washed with water thoroughly seven times, one of which must be done with clean earth, (sand or dust). In all cases, if some smell or stubborn stains remain after washing, they may be ignored.

#### 2. Ritual Impurities, (Hadath al-Akbar)

A person is ritually unclean when he/she is under any of the following three states.

- State of 'Janaba': After sexual intercourse or emission of semen, a. whether the person is awake or asleep (wet dream).
- b. State of '*Heidh*': During a woman's menstrual period.
- c. State of 'Nifaas': During a woman's post-natal bleeding (usually 40 days).

#### Cleansing from Ritual Impurities, (Hadath al-Akbar)

Purification from ritual impurities is achieved by ritual bathing (Ghusul in Arabic). It involves bathing the whole body in the following manner:

- Make intention of performing the ritual bath in your heart. а
- b. Pass urine (if possible; this is recommended and is intended to clean semen from the urinary passage)
- Wash the private parts from the navel to the knees and any part of the c. body which came into contact with any of the physical impurities.
- d. Say 'Bismillah' (Meaning 'In the Name of Allah')
- Perform *Wudhuu* as done for prayers (see Chapter 3) e.
- f Wash the entire body thoroughly with water, beginning with the



upper parts before the lower parts, and the right parts before the left parts.

#### **Important Points on Tahara**

- a. One who is not ritually pure (i.e. not *Tahir*) is not permitted to engage in the following acts:
  - 1. Performing Prayers
  - 2. Fasting
  - 3. Touching the Qur'an or reciting from it
  - 4. Entering a mosque
- b. A person who has reverted to Islam has to perform ritual bathing after embracing Islam.
- c. If one is sure that an impurity (*Najasa*) has contaminated his/her body but does not know the place of the contamination on the body, one has to perform the ritual bathing to cleans the whole body.



يَّنَّأَيُّهَا ٱلَّذِينَ ءَامَنُوٓاْ إِذَا قُمَتُمْ إِلَى ٱلصَّلَوٰةِ فَٱغْسِلُوا وُجُوهَكُمْ وَأَيْدِيَكُمْ إِلَى ٱلْمَرَافِقِ وَٱمَسَحُوا بِرُءُوسِكُمْ وَأَرْجُلَكُم إِلَى ٱلْكَعْبَيْنَ وَإِن كُنتُمْ جُنبُ فَاطَّهَ رُواً وَإِن كُنتُم مَرْضَى أَوْ عَلَىٰ سَفَرٍ أَوْ جَآءَ أَحَدُّ مِنكُم مِّنَ ٱلْغَابِطِ أَوْ لَنمَستُمُ ٱلنِّسَآءَ فَلَمَ تَجَدُواْ مَآة فَتَيَمَمُواْ صَعِيدُا طَيِبُ فَأَمَسَحُوا بِوُجُوهِكُمْ وَأَيْدِيكُم مِنْهُ مَا يَعْدَهُ يَرِيدُ اللَهُ لِيَجْعَلَ عَلَيْكُم مِنْ حَرَجٍ وَلَكِن يُرِيدُ لِيُطَهِّرَكُمُ وَلِيَتَمَ بِعَمْتَهُ ، عَلَيكُمُ لَعَلَّكُمْ تَشَكُرُونَ

O you who believe! when you prepare for prayer, wash your faces and your hands (and arms) to the elbows; rub your heads (with water); and (wash) your feet to the ankles. If you are in a state of ritual impurity, bathe your whole body. But if you are ill or on a journey, or one of you comes from offices of nature, or you have been in contact with women (sexually), and you find no water, then take for yourselves clean sand or earth, and rub, therewith your faces and hands. Allah does not wish to place you in a difficulty, but to make you clean, and to complete His favour to you, that you may be grateful. (Qur'an 5:6)

عـن أبي هريـرة رضي الله عنـه أن رسـول الله صـلى الله عليـه وسـلم قـال: «الصلوات الخمس، والجمعة إلى الجمعة، كفارة لما بينهـن، مـا لم تغشَ الكبائـر »

## Abu Hurairah (May Allah be pleased with him) reported:

The Messenger of Allah (ﷺ) said, "The five (daily) Salaa (prayers) and the Friday (prayer) to the Friday (prayer) expiate whatever (minor sins) may be committed in between, so long as major sins are avoided."

(Recorded by Muslim)





Once one is ritually clean (*Tahir*), one must perform *Wudhuu* (Ablution) in order to perform prayer. This chapter contains three parts; (1) *Wudhuu*, (2) *Tayammum* (Dry Ablution), and (3) Actions that invalidate *Wudhuu*.

#### 1. Wudhuu

*Wudhuu* (Ablution) prepares the Muslim physically as well as spiritually to face Allah (swt) in prayer. It involves cleansing of specific body parts in a specific sequence as commanded by Allah (swt) and His Messenger (pbuh). Allah says in the Qur'an;

O you who have believed, when you rise to [perform] Salaa, wash your faces and your forearms to the elbows and wipe over your heads and wash your feet to the ankles. (Qur'an 5:6)

The Prophet (pbuh) has said;

The prayer of a person who does not perform ablution is not valid.

(Recorded by Ibn Majah, Abu Dawud and others)

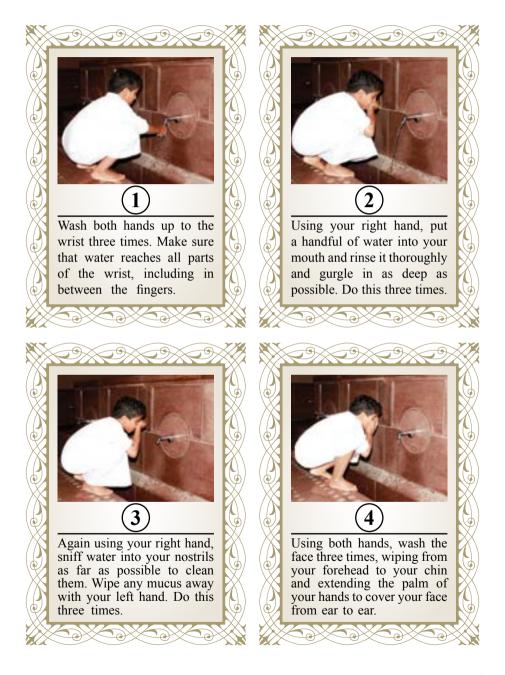
#### How to perform Wudhuu (Ablution)

First make an intention in your heart to remove the state of impurity from your body by performing ablution. Then say;

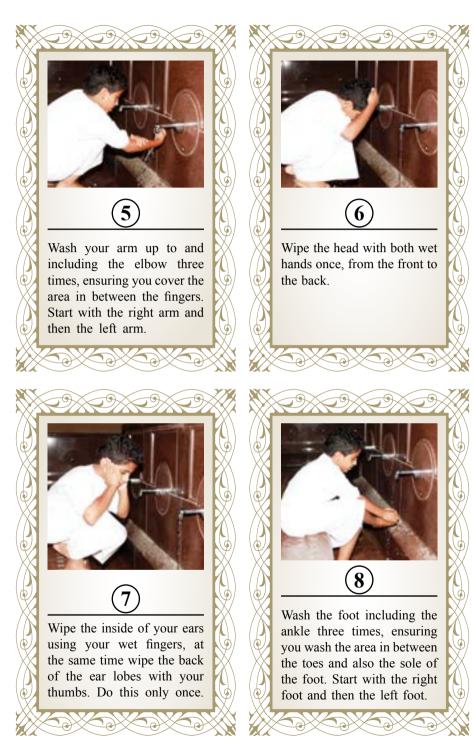
بِسْمِ الله

(Bismillah, which means 'In the name of Allah')

Then follow the 8 steps demonstrated in the following two pages.







These eight steps complete the ablution process. At this point you may say the following supplication:

أَشْهَدُ أَنْ لَا إِلَهُ إِلَّا الله وَأَشْهَدُ أَنَّ مُحَمَّدًا رَسُولُ الله اللَّهُم اجْعَلني مِنَ التَّوَابِين وَاجْعَلني مِن الْمُتَطَهِّرِيْن

#### Ash'hadu an laa ilaha illa Llah wa ash'hadu anna Muhammadan rasuulu Llah. Allahumma j'alni mina ttawwabin wa j'alni mina lmutatahhirin.

I bear witness that there is no deity worthy of worship except Allah and that Muhammad is the Messenger of Allah, O Allah make me among those who are constantly repentant and among those who purify themselves.

#### Important points on Ablution

- a. Make sure that water reaches all the parts that require to be washed. However, do not waste water by using it excessively or by washing the body parts more than three times.
- b. Ablution is not valid when one performs it with make-up or other cosmetics that prevent water from reaching the skin or nails.
- c. If one bleeds continuously from a wound or nostrils, one should cover the affected part so as to contain the blood and proceed with the ablution and prayer. This principle also applies to a woman who bleeds outside her normal cycle.
- d. Ablution can only be performed using pure water, such as the tap water, rain water, river water, well and spring water, sea water, and water from snow and hail. Water mixed with pure elements such as soap, saffron, flowers and so on, is also suitable for ablution.



e. Ablution cannot be performed using water that has been contaminated with impure elements or mixed with elements that taint or tarnish the taste, color or smell of the water.

#### 2. Tayammum (Dry Ablution)

*Tayammum* is the method of purification from physical impurities, ritual impurities as well as performing ablution using clean earth (sand or dust). *Tayammum* is done when the following circumstances prevail:

a. Water is not available. Allah says in the Qur'an;

وَإِن كُنتُم مَّرْضَى أَوْ عَلَىٰ سَفَرٍ أَوْ جَآءَ أَحَدُّ مِّنَهُم مِّنَ ٱلْغَآبِطِ أَوْ لَمَسَتُمُ ٱلنِّسَآءَ فَلَمُ تَجِدُواْ مَآةٍ فَتَيَمَّمُواْ صَعِيدًا طَيِّبًا فَآمَسَحُواْ بِوُجُوهِكُمُ وَأَيْدِيكُمُ إِنَّ ٱللَّهَ كَانَ عَفُوًّا غَفُورًا

And if you are ill or on a journey or one of you comes from the place of relieving himself or you have contacted women (sexually) and find no water, then seek clean earth and wipe over your faces and your hands [with it]. Indeed, Allah is ever Pardoning and Forgiving. (Qur'an 4:43)

- b. Inability to use water due to extreme cold, aggravation of a sickness or delay of recovery from a sickness, and so on.
- c. The available water is needed for drinking.





To perform *Tayammum*, begin with intention, then say '*Bismillah*', and then follow the following two steps:

**Step 1:** Strike clean soil with the palm of your hands, shake off loose earth and then wipe your face once as you do in ablution.



**Step 2:** Strike clean soil with the palm of your hands again, shake off loose earth and then with the left palm, wipe the back of the right hand from the tips of the fingers to the wrist. Then with the right palm, wipe the back of the left hand from the tips of the fingers to the wrist.





#### Hadiths on Wudhuu

عَنِ ابْنِ غَمَرَ، عَنِ النَّتِي صلى الله عليه وسلم أَنَّهُ قَالَ:مَنْ تَوَضَّأَ عَلَى طُهْرٍ كَتَبَ اللَّهُ لَهُ بِهِ عَشْرَ حَسَنَاتٍ

It has been related in a narration from Ibn Umar that the Prophet said: "Whoever performs Wudhuu while in a state of purity, Allah writes for him on account of it ten good merits." (Recorded by at-Tirmidhi)

حَدَّثَمَا عَمْرِ بْنِ سَعِيدِ بْنِ الْعَاصِ، قَالَ كُنْتُ عِنْدَ عُثْمَانَ فَدَعَا بِطَهُورٍ فَقَالَ سَمِعْتُ رَسُولَ اللَّهِ صلى الله عليه وسلم يَقُولُ " مَا مِنِ امْرِئٍ مُسْلِمٍ تَخْضُرُهُ صَلاَةٌ مَكْثُوبَةٌ فَيُحْسِنُ وُضُوءَهَا وَخُشُوعَهَا وَرُكُوعَهَا إِلاَكَانَتُ كَقَّارَةً لِمَا قَبْلَهَا مِنَ النُّنُوبِ مَا لَمْ يُؤْتِ كَبِيرَةً وَذَلِكَ التَّهْرَ كُلَّهُ ".

'Amr ibn Sa'id ibn al-As reported: I was with Uthman, and he called for ablution water and said: I heard Allah's Messenger (ﷺ) say: When the time for a prescribed prayer comes, if any Muslim performs ablution well and offers his prayer with humility and bowing, it will be an expiation for his past sins, so long as he has not committed a major sin; and this applies for all times. (Recorded by Muslim)

رَأَى رَسُولُ اللهِ ـ صلى الله عليه وسلم ـ رَجُلاً يَتَوَضَّأُ فَقَالَ " لاَ تُسْرِفْ لاَ تُسْرِفْ "

"The Messenger of Allah saw a man performing ablution, and he said: 'Do not be extravagant, do not be extravagant (in using water)."

(Recorded by Ibn Majah)



#### 3. Actions that Invalidate Wudhuu

When one has performed *Wudhuu*, one is in a state of physical and spiritual purity to stand before Allah (swt) in prayer. The following actions nullify this state of spiritual purity and consequently necessitate renewal of ablution:

- 1. Any excretion from the private parts, (urine, feces, gas, semen and prostatic fluids).
- 2. Sleep that removes consciousness.
- 3. Loss of consciousness for any reason.
- 4. To touch (with bare hands) any sexual organ.
- 5. To touch impurities (Najasa, see Chapter 2, item 1).
- 6. Bleeding, (however, see "Important Points on Ablution" item C above).
- 7. Vomiting and spewing.
- 8. Engaging in any action that is unlawful in Islam, such as backbiting, telling lies, vain talk and so on.







This chapter contains four parts: (1) The Types of *Salaa*, (2) The Timings of *Salaa*, (3) How to Perform *Salaa*, and (4) Actions that Invalidate *Salaa*.

#### 1. The Types of Salaa

Islamic prayer (Salaa) involves the following series of postures:



The standing, bowing and two prostrations form one cycle or *Raka*<sup>4</sup>*a* in Arabic. There are different types of prayers and each type has different number of *Raka*<sup>4</sup>*as*. The following tables show the types of prayers and their *Raka*<sup>4</sup>*as*.





	Salaa	<b>Raka</b> 'as
1	Dawn Prayer (Fajr)	2
2	Midday Prayer (Dhuhr)	4
3	Late afternoon Prayer (Asr)	4
4	Evening Prayer (Maghrib)	3
5	Night Prayer (Isha)	4
6	Friday Prayer	2

#### The Compulsory Daily Prayers

#### **Recommended Prayers (Sunan)**

	Salaa	<b>Raka</b> 'as
1	Before Fajr	2
2	After Dhuhur	2
3	After Maghrib	2
4	After Isha	2
5	Al-Witr (after Isha)	3

#### Notes:

- 1. *Al-Witr* prayer is performed after the *Isha* prayer. One can perform it any time till just before dawn, (i.e. just before the call for *Fajr* prayer).
- 2. The Friday prayer replaces the *Dhuhr* prayer and is obligatory for every resident male of a locality. Therefore, if one misses the Friday prayer, one must pray *Dhuhr*. Women, travelers and the sick are not obliged to attend the Friday prayer, (i.e. they may pray the normal *Dhuhr* prayer). The Friday prayer begins with the sermon (*Khutbah*) and then followed by the two *Raka'as* of the Friday prayer. It can only be performed in congregation and it is followed by the optional prayers of two or four *Raka'as*.
- 3. There are many other types of prayers such as the *Ramadhan Tarawih* prayers, the *Eid* prayer, Funeral prayers and so on. Details of these prayer can be found in relevant books on prayers.



#### 2. The Timings of Salaa

The five compulsory daily prayers have to be performed within the following specified periods of times.

Dawn Prayer (Fajr)	From the break of dawn till the beginning of sunrise	
Midday Prayer (Dhuhr)	When the sun has just passed the meridian, till the beginning of <i>Asr</i>	
Late Afternoon Prayer (Asr)	When the length of the shadow of an object is the same as the height of the object, till the beginning of sunset	
Evening Prayer (Maghrib)	Just after sunset till the disappearance of the twilight	
Night Prayer (Isha)	When the twilight has just disappeared till mid night	

Prayer timings are displayed in all mosques. Furthermore, mobile phone applications showing the prayer timings for all cities of the world are available in Android and iOS.

Prayers are not permitted at the following times:

- 1. During sunrise, i.e. when the sun begins to rise till it has fully risen above the horizon.
- 2. When the sun is at the meridian (i.e. exactly overhead, until it tips to the west).
- 3. During sunset, (i.e. from the beginning of the sunset, till the sun has completely disappeared on the horizon).

Prayers are also disapproved in the following situations:

a. After one has prayed *Fajr*, till the sun has risen completely, (except for essential prayers such as Funeral prayers).



b. After one has prayed *Asr*, till sunset, (except for essential prayers such as Funeral prayers).

#### 3. How to Perform Salaa

The step-by-step actions involved in the performance of the five daily prayers and the optional prayer are shown in Chapter 9, All prayers are performed facing the general direction of the  $Ka^{\circ}abah$  in Makkah. This general direction to the  $Ka^{\circ}abah$  is called the *Qiblah*. Mobile phone applications showing the *Qiblah* at any location are available in Android and iOS.

#### 4. Actions that Invalidate Salaa.

There are two categories of actions that invalidate *Salaa*; (a) actions pertaining to the state of mind, i.e. the inward state, (b) physical actions.

#### A. Actions pertaining to the state of mind

- 1. Changing the intention during prayer. For example, changing the type of prayer from obligatory one to an optional one.
- 2. Losing consciousness due to momentary sleep (dozing) or fainting. This is because the presence of mind is a precondition of prayer.
- 3. Excessive and intentional preoccupation of the mind with issues not related to prayer.





#### **B.** Physical Actions

a. Leaving out any of the following essential acts (or Pillars) of prayer:

- 1. The intention (Niyya)
- 2. Standing (Qiyam)
- *3. Takbiratul Ihram* (saying *Allahu Akbar* at the start of prayer)
- 4. Attentiveness (presence of mind)
- 5. Recitation of *Al-Fatiha* in all Raka'as
- 6. Bowing (*Rukuu*)
- 7. Prostration (*Sujud*)
- 8. Sitting (Tashahhud)
- 9. *At-Taslim* (saying '*salaamu alaykum warahmatu llah*' at the end)
- b. Eating or drinking in prayer.
- c. Speaking about anything not related to the prayer.
- d. Smiling (voluntarily) and laughing in prayer.
- e. Frequent movements which are unrelated to the prayer.
- f. Anything which invalidates the ablution.





(Read this chapter after you have completed Chapters 4 and 9)

## A. Difference Between Congregational Salaa and Individual Salaa:

- 1. When praying individually (i.e. alone), you need to recite *Iqamah* (as explained in Chapter 9). In congregational prayers the *Muadhin* recites *Iqamah* on behalf of all the rest. (Women do not recite *Iqamah* in all prayers).
- 2. When praying alone you recite everything in silence. However, when praying in congregation you will hear the *Imam* saying in loud voice the following;
  - a. The initial 'Allahu Akbar', (Takbiratul Ihram in Arabic).
  - b. Recitation of *Al-Fatiha* in the first two *Raka'as*, (except in *Dhuhur* and *Asr* prayers, as these are silently recited).
  - c. Recitation of *Surah* after *Al-Fatiha* in the first two *Raka'as*, (for prayers which require *Surah*).
  - d. *'Allahu Akbar'* when bowing, prostrating, sitting and standing.
  - e. '*Samia Llahu Limanhamida*' when standing from bowing position.
  - f. *'Salaam Alaykum Warahmatullah'* when the *Imam* concludes the *Salaa*.



You repeat what the *Imam* says in silence, except in 'c' you don't recite the *Surah* (just listen), and in 'e' you don't repeat what the *Imam* says but you say '*Rabbana Walaka l'Hamd*' after standing.

3. When praying alone in the prayers which require *Al-Fatiha* and *Surah*, you recite silently both *Al-Fatiha* and *Surah*. In congregation you recite in silence only *Al-Fatiha* and then listen to the *Imam* reciting the *Surah*.

#### B. How to Join the Congregational Salaa

If you come late to any congregational prayer and find that the prayer has already started, you can join the prayer and make up for what you have missed when the Imam ends the prayer with '*As-Salaamu Alykum Warahmatu'llah*'. The following are two examples which demonstrate how to join the congregational prayer.

#### Example 1

In the *Isha* prayer you found the *Imam* is reciting *Al-Fatiha* in the second *Raka*<sup>•</sup>*a*. Join the prayer as follows:

- 1. Recite Tawjih.
- 2. Say 'Allahu Akbar'.
- 3. Say 'Audhu Billahi Mina Shaytani Rrajim.'
- 4. Recite *Al-Fatiha* following the Imam.
- 5. Listen to the Imam reciting the Surah after Al-Fatiha.
- 6. Follow the *Imam* up to the end of the prayer.
- 7. When the Imam concludes the prayer, stand up without saying *'Allahu Akbar'*.
- 8. Recite Al-Fatiha and Surah.
- 9. Perform the bowing and the prostration acts and then stand.
- 10. You are now at the point you joined the prayer.
- 11. Sit without saying 'Allahu Akbar.'
- 12. End the prayer by saying 'As-Salaamu Alykum Warahmatu'llah'.



#### Example 2

In the *Dhuhr* prayer you found the Imam is in the first sitting. Join the prayer as follows:

- 1. Recite Tawjih.
- 2. Say 'Allahu Akbar'.
- 3. Say 'Audhu Billahi Mina Shaytani Rrajim'.
- 4. Sit and follow the *Imam* up to the end of the prayer.
- 5. When the *Imam* concludes the prayer, stand up without saying *'Allahu Akbar'*.
- 6. Recite *Al-Fatiha*, bow, prostrate and stand (This is the first *Raka*<sup>•</sup>*a*).
- 7. Recite *Al-Fatiha*, bow, prostrate and sit (This is the second *Raka*<sup>•</sup>*a*).
- 8. You are now at the point you joined the prayer.
- 9. If you managed to recite the first *Tahiyat* when you joined the prayer, end the prayer by saying '*As-Salaamu Alykum Warahmatu'llah*'. If you did not manage to recite the first *Tahiyat* when you joined the prayer, recite it and then end the prayer.

You can join congregational *Salaa* at any point and make up for the parts which you have missed in a similar way as demonstrated in the examples. The point is to go with the *Imam* to the end of the *Salaa* and then make up for what you have missed.





#### Hadiths on Congregational Prayers

قَالَ رَسُولَ اللهِ صلى الله عليه وسلم مَنْ صَلَّى الْعِشَاءَ فِي جَمَاعَةٍ فَكَأَنَّمَا قَامَ نِصْفَ اللَّيْلِ وَمَنْ صَلَّى الصُّبْحَ فِي جَمَاعَةٍ فَكَأَنَّمَا صَلَّى اللَّيْلَ كُلَّهُ

The Messenger of Allah said: He who observed the 'Isha' prayer in congregation, it is as if he prayed up to midnight, and he who prayed the morning prayer in congregation, it is as if he prayed the whole night.

#### (Recorded by Muslim, at-Tirmidhi)

عَنْ عُثْمَانَ بْنِ عَفَّانَ، قَالَ سَمِعْتُ رَسُولَ اللَّهِ صلى الله عليه وسلم يَقُولُ « مَنْ تَوَضَّأَ لِلصَّلاَةِ فَأَسْبَغَ الْوُضُوءَ ثُمَّ مَشَى إلَى الصَّلاَةِ الْمَكْتُوبَةِ فَصَلاَّهَا مَعَ النَّاسِ أَوْ مَعَ الْجَمَاعَةِ أَوْ فِي الْمَسْجِدِ عَفَرَ اللَّهُ لَهُ ذُنُوبَهُ »

#### It was narrated that 'Uthman bin 'Affan said:

"I heard the Messenger of Allah (ﷺ) say: 'Whoever does wudhu properly, then walks to (attend) the prescribed prayer, and prays with the people or with the congregation or in the Masjid, Allah will forgive him his sins."

(Recorded by an-Nasa'i)



### **Chapter 6 - Issues Pertaining to Women**

LIN CINCINCIPAL CONTRACTOR CONTRACTOR CONTRACTOR CONTRACTOR CONTRACTOR CONTRACTOR CONTRACTOR CONTRACTOR CONTRACT

Matters concerning *Tahara* (purification) and *Salaa* (prayer) which are common to men and women are already covered in the various sections of this book. This chapter addresses issues which are specific to women.

- 1. Women are not required to perform *Salaa* (or fast) during their menstrual period or post-natal bleeding.
- 2. Women must perform ritual bathing and return to the state of *Tahara* as soon as they notice the signs of cessation of menstruation or postnatal bleeding, even if these signs occur before the usual period of menstruation or post-natal bleeding.
- 3. When a woman returns to the state of purity (*Tahara*), she does not have to make up for the prayers which she missed during her menstruation or post-natal bleeding.
- 4. Bleeding is considered as menstruation when it is between 3-10 days. If blood flows for less than three days, it is not considered as menstruation. One should take the ritual bath and commence *Salaa*. Also, one has to make up for the missed prayers.
- 5. The period of menstruation varies for each individual. A day in the period is counted from the hour it starts to the same hour the following day. For example, if menstruation starts at 9 o'clock morning, at 9 o'clock the following morning it is counted as one day.
- 6. One should perform ritual bathing and resume prayers when one notices the usual signs of the end of menstruation; Dryness or white milky discharge.
- 7. If menstruation exceeds 10 days or if post-natal bleeding exceeds the usual 40 days, a woman should take the ritual bathing and resume her prayers.



- 8. Women who have an established regular period of menstruation should wait for two days (48 hours) if blood flow continues beyond the regular period or wait for one day (24 hours) if discharges continue, before taking the ritual bath. For example, if a woman's regular period is six days, she should take the ritual bath at the end of the eight day if blood flow continues or at the end of seventh day if discharges continue. For irregulars and beginners, the 10 days rule (point 7 above) applies.
- 9. Discharges which occur before menstruation are not considered as menstruation.
- 10. Discharges which occur after the menstruation has stopped are considered as menstruation for 24 hrs. Within these 24 hours if one sees the signs of the end of menstruation one should take the ritual bath.
- 11. Bleeding experienced by minors (age less than 9 years on lunar calendar or 8 <sup>1</sup>/<sub>2</sub> years in solar calendar) and by women who are already in menopause is not considered as menstrual blood. They do not take ritual bath and continue praying.
- 12. When taking the ritual bathing after menstruation or post-natal bleeding, women must undo their plaits (braids) so that the hair is fully washed. However, a woman does not have to undo their plaits after sexual intercourse. A thorough wash of the braids to ensure water reaches the scalp is sufficient.
- 13. Women can join congregational prayers in the mosques. However, the Prophet, peace be upon him, has said; 'a woman's prayer has more merits in her home'. Nonetheless, if she goes for congregational prayer, she should comply with the appropriate dress code and be free from any adornments.



### Chapter 7 - Variations on Salaa Between Schools of Interpretation of Islamic Law

Islamic law, practices and forms of worship are derived from the Qur'an and the teachings of the last messenger of God, Muhammad, peace be upon him. There are various schools of interpretation of Islamic law. These various schools, which are also called 'Sects' or '*Madhahib*', do not differ in the fundamentals of law and the requirements in Islamic practices and worship. Where they differ is in a few specific details, mainly due to the diversity in the interpretation of certain verses in the Qur'an and the Prophetic teachings.

Muslims all over the world adhere to the same required daily prayers and conform to the same fundamental requirements of the prayers. However, due to the above reasons, there are variations in the minute details of prayer and its pre-requisites. The following are some examples of where these variations occur:

- 1. Saying 'Bismillah' upon starting Wudhuu.
- 2. Raising the hands while saying the opening *Takbiratul Ihram*, and before and after bowing.
- 3. Saying *Tawjih* after or before *Takbiratul Ihram*.
- 4. Folding the hands across the chest while standing.
- 5. Reciting verses of the Qur'an after the *Al-Fatiha* in the first and second *Raka*'*a* of *Dhuhr* and *Asr* prayers.
- 6. Saying supplications within the prayers (Qunut).
- 7. Saying 'Aamin' after the Imam has recited Al-Fatiha.



These variations do not nullify the essence of prayers and its requirements. The important thing is to maintain our daily prayers in order to adhere to Allah's commands and maintain our God-Consciousness. It is sensible to follow the school of law in your community which conforms to the authentic and reliable sources from the Qur'an and the teachings of the Prophet, peace and blessings of Allah be upon him.

> لَّيْسَ الْبِرَّ أَن تُوَلُّواْ وُجُوهَكُمْ قِبَلَ ٱلْمَشْرِقِ وَٱلْمَغْرِبِ وَلَكِنَّ ٱلْبِرَّ مَنْ ءَامَنَ بِاللَّهِ وَالْيَوْمِ ٱلْأَخِرِ وَالْمَلَآمِكَةِ وَٱلْكِتَابِ وَالنَّبِتِنَ وَءَاتَى ٱلْمَالَ عَلَىٰ حُبِّهِ عَ ذَوى ٱلْقُرْبَىٰ وَالْيَتَسَىٰ وَٱلْمَسَـٰكِينَ وَآبَـنَ ٱلسَّـبِيلِ وَٱلسَّـآبِلِينَ وَفِي ٱلرِّقَـابِ وَأَقَامَ ٱلصَّلَوْةَ وَءَاتَى ٱلْزَكَوْهُ وَٱلْمُوفُونَ بِعَهْدِهِمْ إِذَا عَـهَدُواً وَٱلصَّـبِينَ فِي

> It is not righteousness that you turn your faces towards East or West; but it is righteousness to believe in Allah and the Last Day and the Angels and the Book and the Messengers; to spend of your substance out of love for Him, for your kin, for orphans for the needy, for the wayfarer for those who ask and for the ransom of slaves; to be steadfast in prayer and practice regular charity; to fulfil the contracts which you have made; and to be firm and patient in pain (or suffering) and adversity and throughout all periods of panic. Such are the people of truth, the Allahfearing. (Qur'an 2:177)





The following are recommended actions, etiquettes and issues pertaining to the performance of *Salaa*.

#### **Readiness for Prayers**

Relieve yourself by going to the toilet and attend to all pressing issues before going for *Salaa* so as to be in a stress-free state. This will help you to maintain alertness and concentration in your *Salaa*. One of the key requirements of *Salaa* is humbleness and attentiveness whilst performing the *Salaa*. Allah (swt) says;

قَدْ أَفَلَحَ الْمُؤْمِنُونَ لللهِ ٱلَّذِينَ هُمْ فِي صَلَاتِهِمْ خَاشِعُونَ الله

Successful indeed are the believers, who are humble (submissive and attentive) in their prayers. (Qur'an 23:1-2)

#### **Dress Code**

Allah (swt) has commanded us to dress well when performing our prayers;

يْبَنِي ءَادَمَ خُذُواْ زِينَتَكُمُ عِندَكُلِّ مَسْجِذٍ

#### O children of Adam, take your adornment at every masjid (i.e. every prayer). (Qur'an 7:31)

The dress should cover all the private parts ('*Awrah*). For men, although the '*Awrah* is defined as the part of the body from the navel to below the knees, one should dress decently and appropriately, befitting the honour and respect we owe to Allah (swt) in our prayers. For women, the entire body has to be covered appropriately, except the face and the hands. Tight or transparent clothes are also not appropriate for men and women. Furthermore, men are not allowed at all times to wear gold or silk.



#### **Congregational Prayers**

For men, the obligatory five daily prayers must be performed in congregation, unless there is a compelling reason which prevents one from doing so, e.g. sickness, extreme weather condition, fear for one's safety, and so on. The Prophet (pbuh) has said; 'Praying in congregation is twenty-seven times more rewarding than praying alone'.<sup>6</sup>

It is not compulsory for women to perform their prayers in congregation.

#### **Optional Prayers** [Sunnah (singular), Sunan (Plural)]

Optional prayers or voluntary prayers are performed over and above the compulsory five daily prayers, in order to gain more rewards and to be closer to Allah. Besides those already mentioned in Chapter 4, section 1, the following are additional types of optional prayers:

- Two *Raka*<sup>•</sup>*as* upon entering the mosque. This *Sunnah* is called *Tahiyyatul Masjid* or 'Greetings to the Mosque'.
- Two or four *Raka*<sup>4</sup>*as* after sunrise till just before noon when the sun is close to meridian. It is called *Dhuha* prayer.
- Two or four *Raka*'as before *Isha* prayer.
- Two or more *Raka*<sup>•</sup>*as* late night prayers (they are called *Qiyamul Layl*).

Optional prayers are performed in a sequence of two *Raka*'as. They can be performed in the mosque, at home or other places. However, the Prophet (pbuh) has recommended that some of our optional prayers be performed in our homes.

<sup>&</sup>lt;sup>6</sup> This Prophetic saying is recorded by ar-Rabi'i, Bukhari, Ibn Majah and others.





#### **Prayers While Travelling**

When you are traveling, you are required to shorten the prayers from four *Raka*'as to two for *Dhuhr*, *Asr* and *Isha*. The *Fajr* and *Maghrib* prayers remain the same. When you shorten the *Dhuhr*, *Asr* and *Isha* prayers, you pray only the first two *Raka*'as and then you recite the full *Tahiyat*.

You may also combine (a) the shortened *Dhuh*r and then followed by *Asr* consecutively any time between *Dhuhr* and just before *Maghrib*, and (b) *Maghrib* followed by the shortened *Isha* consecutively any time between *Maghrib* and midnight. When you combine prayers you don't perform the optional prayers (*Sunan*), except the *Witr*.

While travelling, you are not obliged to perform Friday prayer, (i.e. you pray *Dhuhr*).

#### **Prayers of the Sick**

The following concessions apply for a sick person, depending upon the condition of the sickness:

- 1. One can shorten and combine the prayers as one who is travelling.
- 2. One can do *Tayammum* if unable to use water in ablution.
- 3. One can pray sitting or lying down, and if unable to bow and prostrate, can do these actions by bowing the head only.
- 4. If unable to do any of the above, one can pray by the movement of the eyes.
- 5. If none of the above is possible, one should say five *Takbeers* (*Allahu Akbar*) for each compulsory prayer.
- 6. If still none of the above is possible, the sick person is no longer obliged to pray, as Allah does not burden us beyond our capabilities.



#### **Missing Salaa**

A Muslim must be ever vigilant in keeping the *Salaa. Allah* has warned in the Qur'an those who take their prayers lightly;

فَوَيْلُ لِلْمُصَلِّينَ لَهُ ٱلَّذِينَ هُمْ عَن صَلَاتِهِمْ سَاهُونَ

Woe to the worshippers, who are neglectful of their Prayers. (Qur'an 107:4-5)

However, in the event that one has missed an obligatory prayer due to forgetfulness or sleep, one has to make up for the missed prayer as soon as one remembers or wakes up from sleep.

#### **Forgetting Part of Salaa**

If you have forgotten a part of *Salaa* (other than the essential parts that invalidate *Salaa* altogether, mentioned in Chapter 4, item 4 B, a), you must perform two prostrations of forgetfulness (*Sujud as-Sahw*) at the end of prayer after saying *Assalam Alaykum Wa Rahmatu Llah*.





### **Supplications after Salaa**

When you finish your prayers, particularly the five daily obligatory prayers, it is recommended to make supplications  $(du^{\prime}a)$  to Allah. Say:

- أَسْتَغْفِرُ اللهَ x 3
- أَلَهُمَ أَنْتَ السَّلاَمُ، وَمِنْكَ السَّلاَمُ، تَبَارَكْتَ يَا ذَا الْجَلاَلِ وَالْإِكْرَامِ
  - اللهُمَّ أَعِنًا عَلى ذِكْرِكَ، وشكرك، وحُسنِ عِبَادَتِك
    - أَللَّهُمَّ إِنَّكَ عَفُو كَرِيمٌ تُحِبُ العَفو فَاعَفُوعَنَّا
- اللهُمَ صَلِ وسَلِمٍ وبَارِكِ عَلى سَتِدِنا مُحَمَّد وَعَلى آلِ سَتِدنا مُحَمَّد كَما صَلَّيتَ وَسَلَّمتَ وبَارَكتَ عَلى سَتِدنا إبراهيم وَعَلى آلِ سَتِدِنا إبراهيم في العَلدين إنَّكَ حيدٌ مَجيد
- Astaghfiru Llah (x3)
- Allahumma anta Ssalaam, wa minka Ssalaam, Tabaarakta ya dha Ijalali wa Likram
- Allahumma ainna ala dhikrika wa alaa shukrika wa alaa husni ibaadatika
- Allahumma innaka affuwun karimun tuhibbul afwa fa afu anna
- Allahumma ssali wassalim wa baarik ala sayyidna Muhammad, wa ala aali sayyidna Muhammad, kama sallayta wa sallamta wa barrakta ala sayyidna Ibrahim, wa ala aali sayyidna Ibrahim, fil aalamina innaka hamidun majeed
- Allah, I seek your forgiveness (x3)
- Allah, You are the Peace and the Source of Peace, Blessed and Glorified is Your Majesty
- Allah, aid me in remembering You, in giving thanks to You and in worshiping You in the best manner.
- Allah, You are Forgiving, Ever-Generous, Loving of Forgiveness, forgive us
- Allah, confer Divine grace, peace and blessings to Muhammad and his family, as You have conferred Divine grace, peace and blessings to Abraham and his family amongst the nations, for You are Worthy of All Praise, the Ever-Glorious



You can continue with any other supplications in Arabic or in your own language. The Qur'an contains many supplications which one can use after the *Salaa* or any other time. The following is one example which is at the end of chapter 2 of the Qur'an.

رَبَّنَا لَا تُؤَاخِذْنَا إِن نَّسِينَا أَوْ أَخْطَأْنَا رَبَّنَا وَلَا تَحْمِلُ عَلَيْنَا إِصْرًا كَمَا حَمَلْتَهُ ، عَلَى ٱلَّذِينَ مِن قَبْلِنَا رَبَّنَا وَلَا تُحَمِّنَا آنت مَوْلَدْنَا فَانصُرْنَا عَلَى ٱلْقَوْمِ ٱلْكَنْفِرِينَ

Rabbana laa tuakhidhna in nasina au akhta'na, Rabbana wala tahmil alayna isran kama hamaltahu ala lladhina min qablina, Rabbana wala tuhammilna maala taqata lana bih, wa a'fu anna, waghfir lana, warhamna, anta Mawlana fansurna 'ala lqawmil kaafirin

Our Lord! condemn us not if we forget or fall into error; our Lord! Lay not on us a burden like that which you laid on those before us; Our Lord! lay not on us a burden greater than we have strength to bear. Blot out our sins and grant us forgiveness. Have mercy on us. You are our Protector; help us against those who stand against faith."

(Qur'an 2:286)







The following pages demonstrate the various steps involved in the performance of prayer. Each type of prayer comprises a specific number of *Raka*'as as shown in the following table. (Steps 1 to 8 make a *Raka*'a)

Prayer	<b>Raka</b> 'as	Steps
Fajr	2	1-16
Dhuhur	4	1-14, 2-16
Asr	4	1-14, 2-16
Maghrib	3	1-14, 8-16
Isha	4	1-14, 2-16
Friday Prayer	2	1-16
Sunnah	2	1-16
Witr	3	1-14, 8-16

The following illustration of prayer assumes that one is praying individually. For the differences when you pray in congregation, see Chapter 5.

### **Guide to Prayer Steps:**

**Step 1**: There is no *Iqamah* for females in all prayers, or for males when praying in congregation.

Fajr Prayer : 2 Raka'as, follow Steps 1-16 and note the following:-

- **Step 2:** When you are praying individually, you recite a short *Surah* (like *An-Nas* or *Al-Ikhlas* or *Al-Asr*) after reciting *Al-Fatiha*.
- **Step 8:** When you are praying individually, you recite a short *Surah* (like *An-Nas* or *Al-Ikhlas* or *Al-Asr*) after reciting *Al-Fatiha*.
- Step 14: Recite *Tahiyat* A and B and proceed to steps 15 and 16.



**Dhuhr and Asr Prayers :** 4 Raka'as each, follow Steps 1-14, 2-16 and note the following:-

**Step 14:** Recite *Tahiyat* A and then stand saying '*Allahu Akbar*' and proceed from Step 2 to 16. When you are at Step 14 the second time recite *Tahiyat* A and B and proceed to steps 15 and 16.

**Maghrib Prayer** 3 Raka'as, follow Steps 1-14, 8-16 and note the following:-

- **Step 2:** When you are praying individually, you recite a short *Surah* (like *An-Nas* or *Al-Ikhlas* or *Al-Asr*) after reciting *Al-Fatiha*.
- **Step 8:** When you are praying individually, you recite a short *Surah* (like *An-Nas* or *Al-Ikhlas* or *Al-Asr*) after reciting *Al-Fatiha*.
- Step 14: Recite *Tahiya*t A and then stand saying '*Allahu Akbar*' and proceed from Step 8 to 16, reciting only *Al-Fatiha* at step 8 this time. When you are at Step 14 the second time recite *Tahiya*t A and B and proceed to steps 15 and 16.

Isha Prayer 4 Raka'as, follow Steps 1-14, 2-16 & note the following:-

- **Step 2:** When you are praying individually, you recite a short *Surah* (like *An-Nas* or *Al-Ikhlas* or *Al-Asr*) after reciting *Al-Fatiha*.
- **Step 8:** When you are praying individually, you recite a short *Surah* (like *An-Nas* or *Al-Ikhlas* or *Al-Asr*) after reciting *Al-Fatiha*.
- **Step 14:** Recite *Tahiyat* A and then stand saying '*Allahu Akbar*' and proceed from Step 2 to 16. When you are at Step 14 the second time recite *Tahiyat* A and B and proceed to steps 15 and 16.

The Friday prayer and the *Sunnah* prayers are performed in a similar way as *Al-Fajr*. The *Witr* prayer is similar to *Maghrib* prayer except that when you are in step 8 the second time, you recite a short *Surah* after reciting *Al-Fatiha*.





### Preparation (Isti'daad)

Recite 'Iqamah' \* Recite 'Tawjih' \* Say: "Allahu Akbar" (Allah is The Greatest) Say: "Audhu Billahi Mina Shaytani Rrajiym" (I seek refuge in Allah from Satan the outcast)



# Standing (Qiyaam)

سورة الفاتحة :Recite \* 'Surah 'Al-Fatiha



Say: "سبحان ربي العظيم" x3 "Subhana Rabbiya l' Adhim" 3 times (Glory to God, Most Great)



\* See pages 41 to 44



Say: "ربنا ولك الحمد" "Rabbana walaka l'Hamd" (Our Lord, be Praised)

Upon standing say: "Samia llahu liman hamida"



37

Guide for New Muslims



Guide for New Muslims









\* See pages 41 to 44

Guide for New Muslims



# IQAMAH

0

الله أكبر (٤ مرات) أشهَدُ أنَّ لا إله إلا الله (مرتين) أشهَدُ أنَّ مُحَمَداً رَسولُ الله (مرتين) حيَّ عَلى الطّلاة (مرتين) قدِ قامتِ الصّلاة (مرتين) اللهُ أكبرُ الله أكبر ، لا إله إلا الله

Allahu Akbar, Allahu Akbar (2x) Ash'hadu an laa illaha illa Llah (2x) Ash'hadu anna Muhammadan rasulu Llah (2x) Hayya alas Salaa (2x) Hayya alal Falah (2x) Qad Qaamati Salaa (2x) Allahu Akbar, Allahu Akbar Laa illaha illa Llah.

Allah is the Greatest. (Four times) I bear witness that there is no deity worthy of worship except Allah. (Two times) I bear witness that Muhammad is the messenger of Allah. (Two times) Come to prayer. (Two times) Come to salvation. (Two times) Prayer has commenced. (Two times) Allah is the Greatest. (Two times) There is no deity worthy of worship

except Allah.

41

# TAWJIH (ORIENTATION)

سُبْحَانَكَ اللَّهُمُ ويَحْمَدِك ، تَبَارَكَ اسْمُكَ ، وتَعالى جَدُك ، وَلا إِلَه غيرُك ، إِنِّي وحَّهَتْ وجمي ، للَّذي فَطَرَ السَّهاوات والأرض ، حَنيفاً ومَا أنا مِن المُشرِكين

Subhanaka Llahumma wa bihamdika , Tabaaraka ismuka, Wa taala jadduka , Wala illaha ghayruka , Inni wajjahtu wajhiya Lilladhiy fatara ssamaawati wal'ardha hanifan wa ma'ana mina l'mushrikin

Glory and praise be to you Allah. Blessed is your name. Supreme is your Majesty. There is no god worthy of worship except You. I turn my face to Him who originated the Heavens and the Earth, shunning all false creeds and professing the true religion, and I am absolutely not among the polytheists.



# **TAHIYAT A** (SALUTATION)

التَّحِيَّاتُ المبارَكاتُ للهِ والصَّلُواتُ الطَّتِبات ، السَّلامُ عَلَيْكَ أَيُّهَا الَّتِي وَرَحْمَةُ اللهِ وبَرَكَاتُه ، السَّلامُ عَلَيْنَا وَعَلَى عِبَادِ اللهِ الصَّالِحِينِ ، أَشْهَدُ أَنَ لا إِلَهَ إِلَّا الله وَأَشْهَدُ أَنَّ مُحَمَّداً عِبْدُهُ وَرَسِولُهِ

Attahiyaatu lmubarakaatu Lillahi wa ssalawaatu wa ttayyibaatu, Assalamu alayka ayyuha nnabiyyu wa rahmatu llahi wa barakatuh. Assalamu alayna wa alaa ibadi llahi ssaalihin , Ash'hadu an la illaha illa Llah wa ash'hadu anna Muhammadan abduhu wa rasuluh

All blessed salutations, prayers and good deeds are due to Allah. Peace be upon you, O Prophet. Peace be upon us and upon the virtuous servants of Allah. I bear witness that there is no deity worthy of worship except Allah, and I bear witness that Muhammad is His servant and messenger.

## **TAHIYAT B**

0

اللَّهُمَّ صَلَّ عَلَى مُحَمَّد وَعلى آل مُحَمّد ، كَما صَلّبتَ عَلَى إبراهيمَ وعَلَى آلِ إبراهيم ، وَبارك عَلَى مُحَمَّد وعَلَى آل مُحَمّد ، كَمَا بِارَكَتَ عَلَى إِبراهِيمَ وعَلَى آل إبراهيمَ في العَالَمِينَ إِنَّكَ حَمِيدٌ مَجِبدٍ . رَبَّنَا ءَاتِنَا فِي ٱلدُّنْبَا حَسِيَنَةً وَفِي ٱلْأَخِرَةِ حَسِيَنَةُ وَقِنَا عَذَابَ ٱلنَّارِ.

Allahumma ssalli ala Muhammad wa alaa aali Muhammad kama salayta ala Ibrahim wa alaa aali Ibrahim wa barik alaa Muhammad wa alaa aali Muhammad kama barakta alaa Ibrahim wa alaa aali Ibrahim fil alamina innaka hamidunmajiid. Rabana aatina fiddunya hasanatan. wa filaakhirati hasanatan. wa qina adhaba nnaar

O Allah! Grant Your grace to Muhammad and the family of Muhammad as You granted Your grace to Abraham and the family of Abraham. And grant Your blessing to Muhammad and the family of Muhammad as You granted Your blessing to Abraham and the family of Abraham among the nations, You are the Praiseworthy, The Glorious. Our Lord! Give unto us in the world that which is good and in the Hereafter that which is good, and guard us from the doom of Fire.



# SURAH AL-FATIHA

بِسْمِ اللَّهِ الرَّحْمَٰنِ الرَّحِيم

الْحَمَّدُ لِلَّهِ رَبِّ الْعَالَمِين \* الرَّحْمَنِ الرَّحِيمِ \* مَالِكِ يَوْمِ الَّذِين \* إِنَّكَ نَعْبُدُ وَإِنَّكَ نَسْتَعِينُ \* اهْدِنَا الصِّرَاطَ الْمُستَقِيمَ \* صِرَاطَ الَّذِينُ أَتَعْفَ عَلَيْهِمْ غَيْرِ الْمَعْضُوبِ عَلَيْهِمْ وَلَا الصَّالِينَ

Bismillahi Rrahmani Rrahim. Alhamdu lillahi Rabbi l'aalamin, Arrahmaani Rrahim, Maaliki yaumidiin, Iyaaka na 'abudu wa iyaka nastaiin, Ihdina ssiratal mustaqiim, Ssiraatal ladhina an'amta alaihim, Ghayri l'maghdhuubi 'alayhim wala dhaaliin

In the name of Allah, the Beneficent, the Merciful

(1) Praise be to Allah, Lord of the Worlds (2), The Beneficent, the Merciful (3), Owner of the Day of Judgment (4), Thee (alone) we worship; Thee (alone) we ask for help (5). Show us the straight path (6), The path of those whom Thou hast favoured. Not (the path) of those who earn Thine anger nor of those who go astray (7).

# SURAH AN-NAS

بِسْمِ اللَّهِ الرَّحْمَنِ الرَّحِيم

قُلْ أَعُوذُ بِرَبِّ النَّاسِ \* مَلِكِ النَّاسِ \* إَلَنِهِ النَّاسِ \* مِن شَرِّ الْوَسُوَاسِ الْحُنَّاسِ \* الَّذِي يَوْسُوسْ فِي صُدُورِ النَّاسِ \* مِرْ الْجَتَةِ وَالنَّاسِ

Bismillahi Rrahmani Rrahim qul audhu birabbi nnaas, Maliki nnaas, Ilahi nnaas, Minsharri lwaswaasi lkhannaas, Alladhi yuwaswisu fi suduuri nnaas, Mina ljinnati wa nnaas

In the name of Allah, the Beneficent, the Merciful

Say: I seek refuge with the Lord and Cherisher of mankind (1), The King of mankind (2), The God of mankind (3), From the evil of the sneaking whisperer (4), Who whispers in the hearts of mankind (5), Of the jinn and of mankind (6).



# SURAH AL-IKHLAS

بِسْمِ اللَّهِ الرَّحْمَٰنِ الرَّحِيمِ

قُلْ هُوَ اللَّهُ أَحَدٌ \* اللَّهُ الصَّمَدُ \* لَمَ يَلِدُ وَلَمْ يُولَدُ \* وَلَمْ يَكُن لَهُ كُفُوا أَحَدٌ

Bismillahi Rrahmani Rrahim, qul huwa Llahu Ahad , Allahu Ssamad, Lam yalid walam yuulad, Walam yakun lahu kufuwan Ahad

In the name of Allah, the Beneficent, the Merciful

Say: He is Allah, The One and Only (1), Allah, the Eternal, Absolute (2), He begets not, Nor is He begotten (3), And there is none Like unto Him (4). SURAH AL-ASR

O XO

بِسْمِ اللَّهِ الرَّحْمَنِ الرَّحِيم

وَٱلْعَصْرِ \$ إِنَّ ٱلْإِنسَنْ لَفِي حُسْرٍ \$ إِلَّا ٱلَّذِينَ ءامَنُوا وَعَمِلُوا الصَّلِحَتِ وَتَوَاصَوْا بِالْحَتِّ وَتَوَاصَوْا بِالصَّبْرِ

Bismillahi Rrahmani Rrahim, Wal 'Asr, Innal Insana lafy khusr, illal ladhina aamanu wa amilus salihaati, watawasaw bil haqqi, watawasaw bis sabr

In the name of Allah, the Beneficent, the Merciful

By (the Token of) time (through the Ages), (1) Verily Man is in loss, (2) Except such as have Faith, and do righteous deeds, and (join together) in the mutual teaching of Truth, and of Patience and Constancy. (3)



### Hadiths on the merits of Salaa

عَنْ أَبِي هُرَيْرَةَ، قَالَ قَالَ رَسُولُ اللَّهِ - صلى الله عليه وسلم - « إِذَا تَوَضَّأَ أَحَدُكُمْ فَأَحْسَنَ الْوُضُوءَ ثُمَّ أَتَى الْمَسْجِدَ لاَ يَهْرُهُ إِلاَّ الصَّلاَةُ لاَ يُرِيدُ إِلاَّ الصَّلاَةَ لَمْ يَخْطُ خَطْوَةً إِلاَّ رَفَعَهُ اللَّهُ مِهَا دَرَجَةً وَحَطَّ عَنْهُ مِهَا خَطِيَّةً حَتَّى يَدْخُلَ الْمَسْجِدَ فَإِذَا دَخَلَ الْمَسْجِدَكَانَ فِي صَلاَةٍ مَاكَانَتِ الصَّلاَةُ تَحْسُهُ » .

### It was narrated that Abu Hurairah said:

"The Messenger of Allah said: 'When one of you performs ablution and does it well, then he comes to the mosque with no other motive but prayer and not seeking anything other than the prayer, he does not take one step but Allah raises him in status one degree thereby, and takes away one of his sins, until he enters the mosque. When he enters the mosque, he is in a state of prayer so long as he is waiting for the prayer.'"

#### (Recorded by Ibn Majah)

عَنْ أَبِي هُرَيْرَةَ، قَالَ قَالَ رَسُولُ اللَّهِ صلى الله عليه وسلم » أَفْضَلُ الصِّيَامِ بَعْدَ شَـهْرِ رَمَضَانَ شَـهُرُ اللَّهِ الْمُحَرَّمُ وَإِنَّ أَفْضَلَ الصَّلاَةِ بَعْدَ الْمَفْرُوضَةِ صَلاَةٌ مِنَ اللَّيْلِ » .

#### Narrated Abu Hurairah:

The Messenger of Allah (ﷺ) as saying: The most excellent fast after Ramadan is Allah's month al-Muharram, and the most excellent prayer after the prescribed prayer is the prayer during night.

(Recorded by Abu Dawud)



# Chapter 10 - Glossary

VXXXXXXX

x=9x=9x=9x=9x=9x=9x=9

Al-Fatiha	The first chapter of the Qur'an.
Adhaan	The call for prayers.
'Awrah	The private parts of the body.
Dhuhr	The midday prayer.
Fajr	The dawn prayer.
Faridha	Obligatory prayer (or any compulsory action in Islam).
Imam	The person who is leading the congregational prayer.
Iqamah	The call announcing the start of the congregational prayer.
Isha	The night prayer.
Ka'abah	The cubical building located inside <i>Masjid Al-Haraam</i> in Makkah. It is usually draped in black cloth.
Khutbah	The sermon delivered by the Imam on Friday, (or any other occasion like in Eid prayer).
Maghrib	The evening prayer.
Muadhin	The person who is calling for prayers (Adhaan)
Najasa	Physical impurities such as blood, urine and so on.
Niyyah	The intention in the heart and mind of doing an act.



Qiblah	The direction of Makkah towards which Muslims face when performing prayers.
Raka'a	One cycle of prayer comprising standing and recitation, bowing and two prostrations.
Sunnah	Optional prayer (or any optional action in Islam).
Surah	Any chapter in the Qur'an.
Tahara	The state of ritual cleanliness.
Tarawih	Sunnah prayers which are performed after <i>Isha</i> prayer during the month of <i>Ramadhan</i> .
Tayammum	Performing dry Wudhuu using clean earth instead of water.
Witr	Sunnah prayer comprising one or three <i>Raka'as</i> . It is performed after <i>Isha</i> prayer.
Wudhuu	Ablution, the cleansing of particular body parts prior to performing any prayer.



